

ECR International LLC 5780 Success Drive Rome, NY 13440 www.enviromaster.com email: info@enviromaster.com





## WLCG/WLHG

R-410A High-Efficiency Ductless Split System High-Wall Air Handlers

Straight cool / Heat pump nominal capacities					
WLHG09	WLHG12	WLHG24	Units		
9,000	12,000	12,000 18,000 - 23,800			
2.6	3.5	3.5 5.3 - 7.0			
	Straight cooling	g only — nominal capacity			
	WLCG30 Units				
28,200 Btuh					
8.3 kW					

# **Specifications**and **Performance**

(with EMI AmericaSeries condensers)



WLCG/WLHG

#### **NOTICE**

EMI AmericaSeries air handlers and condensers are backed by EMI and ECR International and are tested, rated and certified in accordance with ARI Standard 210/240 and UL-1995. Due to ongoing product development, product designs and specifications may change without notice. Please contact the factory for more information.



## **WLCG/WLHG Air Handlers** — **Product Description**

## **Product description**

- The AmericaSeries WLCG/WLHG is available as a (DX) direct expansion straight cool and heat pump.
- It offers a contemporary design in a ductless type Air Handler and combines attractive appearance with high efficiency conditioning for small to medium size commercial or residential spaces.



- The WLCG/WLHG is equipped with unit mounted infrared compatible controls which also supports 24V remote wall thermostat operation. Optional handheld remote is available.
- Heat pump models provide up to 24,000 Btuh of cooling and 20,600 Btuh
  of heating. Electric heat options are available for up to 5 kW of supplemental heat.
- This American-made evaporator offers ease of installation, operation, and service.
- It can be matched with EMI's:
  - Single-zone condensing units S1CG/S1HG 9,000-24,000 Btuh and S1CG 30,000 Btuh.
- All EMI air handlers are backed by Enviromaster International LLC and are tested, rated and certified in accordance with ARI standards 210/240 and UL 1995.

## Controls and components (Factory-installed or supplied)

- Large LCD Backlit Display
- Single unit-mounted control package, configurable to either unit mount or remote wall thermostat operation, increasing installation flexibility.
- Unit control can be used in cooling only, cooling with electric heat, heat pump, or heat pump with second stage electric heat applications.
- Operational range set point temperature adjustable between 55°F and 90°F (13 to 32°C) in one-degree increments.
- Infrared-compatible controller allows use of optional IR hand held controller. NOTE: Unit-mounted controls are fully functional without the handheld remote.
- Operation modes include Heat, Cool, Dry, Fan and Auto Change-over.
- Fan Operation Auto/On. High or Low speed fan
- Fan Purge Fan remains on for 60 seconds after Heat/Cool call is dropped for improved efficiency (Auto mode only)
- Room air sampling Selectable time intervals ensure the fan will cycle on periodically in Auto Fan Mode to help eliminate room temperature stratification.
- Selectable Fahrenheit (°F) or Celsius (°C) temperature scale.
- Dry mode Operates cooling and electric heat simultaneously to remove humidity. Optional electric heat must be selected.
- Anti-Short Cycle Compressor Protection.
- Minimum on time for heating and cooling Helps eliminate room temperature drop and system short cycling.
- Freeze Protection Prevents evaporator freeze up.
- Test operation Allows ease of testing after installation (all timers are reduced).
- Non-volatile back-up memory will maintain control settings for an indefinite period during a power outage. When power is restored the equipment will resume operation after a three-minute compressor time delay.
- 7 day, 4 event programmable with copy feature.
- Filter change indicator: A timer feature indicates when the filter should

be cleaned according to the selected time.

- Motorized supply louver with optional sweep or six stationary settings.
- Modular design reduces parts required for control package. Deco panel, relay board, ribbon cables and microprocessor are combined into one package.
- Integral condensate pump safety-switch connection where-by the microprocessor monitors the condensate pump safety switch and displays an error code when a fault occurs. (Applies only with field installed condensate pump)
- CEC (California Energy Commission) compliant
- Condensate drain pan over flow protection.
- Staggered Start

#### **Cabinet features:**

- Durable ABS plastic cabinet with a galvanized steel sub-chassis.
- Easily accessible, washable, reusable, nylon mesh filter.
- Horizontal discharge louver, constructed of high temperature ABS plastic, that can be set to oscillate, or can be parked in six pre-set positions.
- Manually adjustable vertical discharge fins.
- Easy access to pipe chase area from cabinet bottom allows piping connections and condensate pump installation with the unit mounted on the wall.
- Easily removable end-cap for access to control area for installation and service.
- Condensate drain pan constructed of galvanealled steel with anticorrosion coating.

## **Optional equipment**

- Condensate pump (field installed only).
- 24V remote wall thermostat.
- Electric heat with automatic reset high temperature cutout and redundant high temperature fuse link (when heat option is selected) 208/230V only.
- · Hand-held infrared controller.

## **Installer-supplied Items**

- Low voltage wiring (Minimum 18 AWG required)
- High voltage power supply wiring
- · Mounting screws and fasteners
- · Condensate piping
- Refrigerant piping (if not supplied)
- Refrigerant (for interconnect charge)
- Electrical Disconnect High Voltage

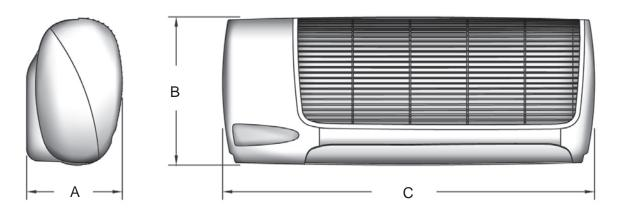
#### Table 1 Discharge air speed and flow @ 230 VAC / Sound values

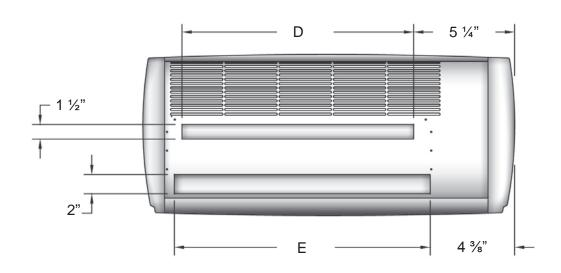
Model	High speed CFM (I/s)	Low speed CFM (I/s)	Coil	FPM (m/s)	Throw feet (m)	Observed sound values (dBA)
WLHG 09-12	400 (190)	350 (170)	Dry	900 (4.6)	15 (4.6)	45
WLHG24	750 (350)	675 (320)	Dry	1,225 (6.2)	25 (7.5)	56
WLHG30	1,100 (520)	900 (420)	Dry	1,250 (6.4)	27 (8.2)	60



## **WLCG/WLHG Air Handlers** — **Product Description** (continued)

Figure 1 WLCG/WLHG ductless air handlers — dimensions





	A	В	С	D	E	Shipping weight
Model	Depth in (mm)	Height in (mm)	Length in (mm)	Mounting bracket clearance in (mm)	Tubing access clearance in (mm)	Pounds (kg)
WLHG09	9 7/8" (251)	15 ¼" (387)	38 ½" (978)	24" (610)	26 ½" (673)	58.0 (26.4)
WLHG12	9 7/8" (251)	15 ¼" (387)	38 ½" (978)	24" (610)	26 ½" (673)	60.3 (27.4)
WLHG24	9 7/8" (251)	15 ¼" (387)	48 ½" (1232)	34" (864)	36 ½" (927)	66.2 (30.0)
WLCG30	9 7/8" (251)	15 ¼" (387)	58 ½" (1486)	44" (1118)	46 ½" (1181)	90.1 (40.9)



### WLCG/WLHG Air Handlers with S1CG/S1HG Condensers

## S1CG/S1HG — description

The AmericaSeries S1CG/S1HG condensing units are air-cooled, vertically-arranged side-discharge, high-efficiency units designed specifically to meet or exceed a 13 SEER rating.

- The S1CG Models 9,000-36,000 Btuh and S1HG Models 9,000-24,000 Btuh condensing units will provide cooling and heating for a single evaporator.
- The S1CG/S1HG are quiet units that can be recommended for both commercial and residential applications.

#### NOTICE

When specifying heat pump(s), it is recommended that the matching indoor unit(s) be equipped with electric heat.

#### **Features**

- Installation of the S1CG/S1HG condensing units is simplified by a 24v control interconnection from the evaporator.
- Multiple units can be lined up in close proximity to an exterior wall.
- Service valves are recessed to reduce tampering.
- All 9,000–12,000 Btuh units are equipped with a an oversized suction accumulator with surge baffles and enhanced oil management and a factory-installed solid core filter drier.
- A factory-installed crankcase heater is standard on S1HG 9,000-12,000 Btuh (thermostatically-controlled) and is available as optional equipment on other models.

## Controls and components (Factory-installed or supplied)

- Compressor and fan motor contactor
- · Run capacitor
- Low voltage terminal connections
- · High pressure switch with manual external reset
- Heat pump hard start
- Cooling operation down to 60° F (15.6° C) standard on all units
- Models 9,000-12,000 Btuh only:
  - Large capacity suction accumulator
  - Solid-core filter drier

### Thermostatically-controlled crankcase heater

 This feature energizes the crankcase heater only when needed, saving unnecessary power usage and increasing overall system efficiency.

## **System options**

- Corrosion-resistant coil options (sea coast and harsh environment usage):
  - Copper fin/copper tube condenser coil
  - Coated aluminum fin/copper tube condenser coil
- Low Ambient controls for cooling operation down to 0° F (-18° C)
  - Optional field-installed kits, when specified, for cooling operation down to 0°F — kits include louvers/wind baffle, crankcase heater, and/or fan cycle switch, and installation instructions
- Models S1CG 9,000-12,000 Btuh only:
  - 115v (single-zone only S1CG or S1HG)
  - Field-installed thermostatically-controlled crankcase heater for heat pump units (S1HG)

## **Installer-supplied items**

- Power wiring.
- Low-voltage wiring (18 AWG minimum).
- Secure mounting pad or foundation.
- Refrigerant piping (if not purchased from EMI).
- High-voltage disconnect.
- Refrigerant for charging interconnect piping.

Table 2 Dimensional data, sound data and shipping weights

Model	Size Btu	Inches (mm)			Sound level	Shipping weight
		A	В	С	UDA	Lbs (kg)
S1CG/S1HG9	9,000	24 (610)	15 (381)	36 (914)	59	98 (44.5)
S1CG/S1HG2	12,000	24 (610)	15 (381)	36 (914)	59	98 (44.5)
S1CG/S1HG8	18,000	32 (813)	15 (381)	36 (914)	62	156 (70.9)
S1CG/S1HG4	24,000	32 (813)	15 (381)	40 (1016)	63	156 (70.9)
S1CG3	30,000	38 (965)	15 (381)	44 (1118)	68	210 (95.5)
S1CG6	36,000	38 (965)	15 (381)	48 (1219)	68	210 (95.5)

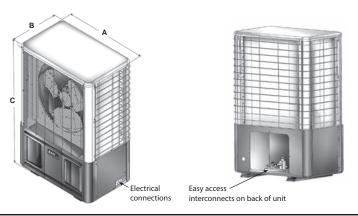
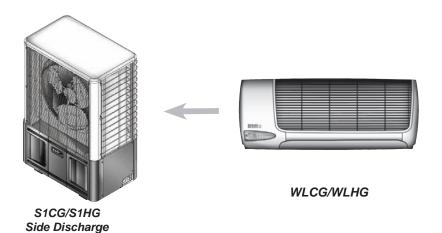


 Table 3
 Operational Ranges

iubic 3 Open	2010114	nanges						
		***		Part Numbers (Qua Listed Under the C	antity) Required Operational Range ***			
			Operational Range					
Unit	Voltage	32° to 115° F	32° to 115° F 0° to 115° F					
Offic	voitage	(0 to 46° C)		(-18 to	46° C)			
		Crankcase Heater Kit	Crankcase Heater Kit	Fan Cycle Switch Kit	Architectural Louver/Hail Guard/ Wind Baffle Kit			
S1CG9000	115	550002072 (1)	550002072 (1)	550002074 (1)	550001577 (1)			
S1CG2000	208/230	550002073 (1)	550002073 (1)	550002074 (1)	330001377 (1)			
S1CG8000	208/230	N/R	N/R	550002074 (1)	550001578 (1)			
S1CG4000	208/230	N/R	N/R	550002074 (1)	550001602 (1)			
S1CG3000	208/230	N/R	N/R	550002074 (1)	550001580 (1)			
S1CG6000	208/230	N/R	N/R	550002074 (1)	550001581 (1)			
S1HG9000	115	N/R	N/R	550002074 (1)	550001577 (1)			
S1HG2000	208/230	N/R	N/R	550002074 (1)	550001577 (1)			
S1HG8000	208/230	N/R	N/R	550002074 (1)	550001578 (1)			
S1HG4000	208/230	N/R	N/R	550002074 (1)	550001602 (1)			
Note: N/R - Not Required								



## WLCG/WLHG Air Handlers with S1CG/S1HG Condensers (continued)









**Table 4** Performance — cooling system with High Wall units

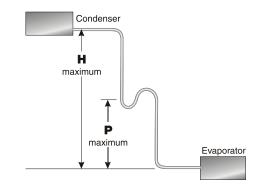
Condenser	Wall Units	Btuh (Kw)	SEER	SHR	EER	Ref.
S1CG9000	WLHG09	9,000 (2.6)	13.0	0.74	12.2	R-410A
S1CG2000	WLHG12	12,000 (3.5)	13.0	0.68	11.9	R-410A
S1CG8000	WLHG24	18,000 (5.3)	13.0	0.77	12.0	R-410A
S1CG4000	WLHG24	23,800 (7.0)	13.0	0.67	11.4	R-410A
S1CG3000	WLCG30	28,200 (8.3)	13.0	0.79	11.7	R-410A

 Table 5
 Performance — heat pump system with High Wall units

Condenser	Wall Units	Cooling Btuh (Kw)	Heating Btuh (Kw)	SEER	HSPF	SHR	EER	СОР	Ref.
S1HG9000	WLHG09	9,000 (2.6)	8,600 (2.5)	13.0	7.7	0.72	12.8	3.3	R-410A
S1HG2000	WLHG12	12,000 (3.5)	10,600 (3.1)	13.0	7.7	0.69	11.8	3.3	R-410A
S1HG8000	WLHG24	18,000 (5.3)	16,400 (4.8)	13.0	7.7	0.76	11.9	3.5	R-410A
S1HG4000	WLHG24	23,800 7.0)	20,600 (6.0)	13.0	7.7	0.71	11.9	3.5	R-410A

 Table 6
 WLCG/WLHG interconnecting line sizes

Capacity	Max. Equivalent Length	Max. Lift	Max. Trap Height	Liquid Line	Suction Line	Condensate Line		
		"H"	"P"	0.D.	0.D.	I.D.		
9,000	50′	20′	15'	1/4"	1/2"	1/2"		
12,000	(15 m)	(6 m)	(5 m)	1/4"	1/2"	1/2"		
18,000				3/8"	5/8" *	1/2"		
24,000	100′ - (30 m)	35' (11 m)	20' (6 m)	3/8"	3/4"	1/2"		
30,000	(50111)	(11111)	(0111)	3/8"	3/4"	1/2"		
	* Must bush down to 5/8" interconnect for 18K system							





ECR International LLC 5780 Success Drive Rome, NY 13440

www.enviromaster.com



## WLCG/WLHG

R-410A High-Efficiency Ductless Split System High-Wall Air Handlers

Straight cool / Heat pump nominal capacities					
WLHG09	WLHG12	WLHG24	Units		
9,000	12,000	12,000 18,000-23,800			
2.6	3.5	5.3-7.0			
	Straight cooling	g only — nominal capacity			
	WLCG30 Units				
28,200					
8.3 kW			kW		

# **Engineering Submittal**

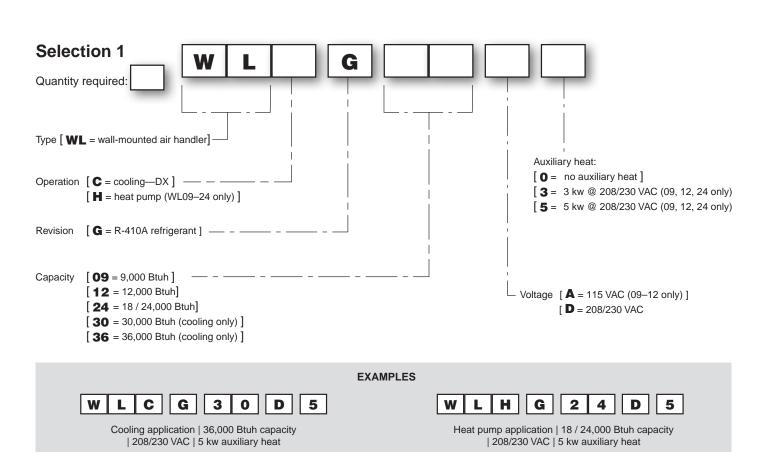
Job Name:
Location:
Customer:
Project Engineer:
Project Architect:
General Contractor:
Submitted by: For: Reference [ ] Approval [ ]
Date:

#### NOTICE

EMI AmericaSeries air handlers and condensers are backed by EMI and ECR International and are tested, rated and certified in accordance with ARI Standard 210/240 and UL-1995. Due to ongoing product development, product designs and specifications may change without notice. Please contact the factory for more information.

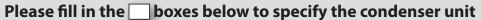


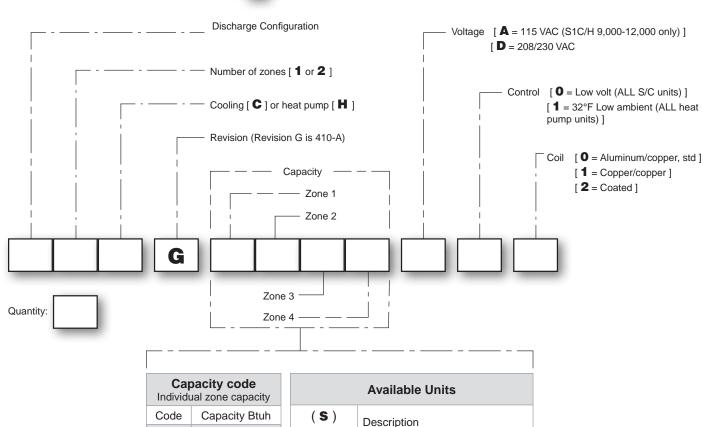
## Please fill in the \_\_\_ boxes below to specify the air handler units



Please check the boxes below to specify optional field-installed accessories							
Condensate Pump		Refrigerant line set, 10-feet					
Remote thermostat for air handler		Refrigerant line set, 25-feet					
Handheld IR remote controller		Refrigerant line set, 50-feet					
Wind baffle / hail guard, architectural louver kit (required for cooling operation to 0°F (-18°C)							
Crankcase Heater (S1CG 9,000 - 12,000 Btuh only) required for cooling operating below 60°F (15°C)							
Hard Start Kit							
Fan Cycle Switch (required for cooling operation below 32°F (0°C))							

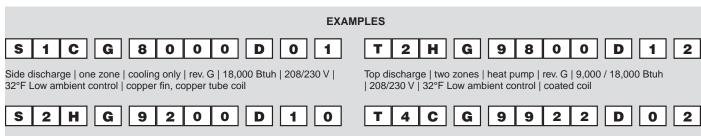






Capacity code Individual zone capacity				
Code	Capacity Btuh			
• Empty zone				
9	9,000			
2	12,000			
8	18,000			
4	24,000			
3	30,000 *			
<b>6</b> 36,000 *				
* Straight cooling units ONLY				

Available Units						
(S) Capacity codes	Description					
9000	One zone   9,000 Btuh					
2000	One zone   12,000 Btuh					
8000	One zone   18,000 Btuh					
4000	One zone   24,000 Btuh					
3000 *	One zone   30,000 Btuh					
6000 *	One zone   36,000 Btuh					
* Available in straight cooling units ONLY						



Side discharge | two zones | heat pump | rev. G | 9,000 / 12,000 Btuh |  $208/230\ V$  | standard low volt control | aluminum fin, copper tube coil

Top discharge | four zones | cooling only | rev. G | 9,000 / 9,000 / 12,000 / 12,000 Btuh | 208/230 V | standard low volt control | coated coil

### **EMI's Product Line**

## **Indoor Units**

WLCG/WLHG High Wall Air Handler



CACG/CAHG Cassette Air Handler



UNCG/UNHG Universal Floor or Ceiling Air Handler





## **Outdoor Units**

S2CG Dual Zone Side Discharge





S1CG & S1HG Single Zone Side Discharge

T2CG, T3CG and T4CG 2, 3 and 4 Zone Top Discharge



ECR International LLC 5780 Success Drive Rome, NY 13440 www.enviromaster.com





## **Electrical Specifications**

#### **NOTICE**

Due to ongoing product development, designs, specifications, and performance are subject to change without notice. Please consult the factory for further information.

**Table 7** Electrical specifications — WLCG/WLHG

MODEL	VOLTS/HZ/PH	FAN RLA	НР	HEATER K.W.	AMPS	TOTAL AMPS	MIN VOLT	M.C.A.	HACR BRKR
	115/60/1	0.64	0.02	-	-	0.64	104	0.8	15
WLHG 09-12	208/230/60/1	0.34	0.02	-	-	0.34	197	0.4	15
09-12	208/230/60/1	0.34	0.02	3	13.04	13.38	197	16.7	20
WLHG 24	208/230/60/1	0.56	0.07	-	-	0.56	197	0.7	15
	208/230/60/1	0.56	0.07	3	13.04	13.6	197	17	20
	208/230/60/1	0.56	0.07	5	21.74	22.3	197	27.9	30
WLCG	208/230/60/1	0.8	0.10	-	-	0.8	197	1	15
30	208/230/60/1	0.8	0.10	5	21.74	22.54	197	28.2	30

**Table 8** Electrical specifications — S1CG/S1HG

	Volts/HZ/PH	Fan Motor		Compressor							
Model #				Circuit 1		Circuit 2		Total amps	Min volt	M.C.A.	HACR BRKR
		AMPS	HP	RLA	LRA	RLA	LRA				
S1CG9000A S1HG9000A	115/60/1	1.4	0.125	7.5	47	N/A		8.9	104	10.8	15
S1CG2000A S1HG2000A	115/60/1	1.4	0.125	9.9	53	N/A		11.3	104	13.8	20
S1CG9000D S1HG9000D	208/230/60/1	0.8	0.125	3.9	20	N/A		4.7	197	5.7	15
S1CG2000D S1HG2000D	208/230/60/1	0.8	0.125	5.2	27	N/A		6.0	197	7.3	15
S1CG8000D S1HG8000D	208/230/60/1	0.8	0.125	5.9	43	N/A		6.7	197	8.2	15
S1CG4000D S1HG4000D	208/230/60/1	0.8	0.125	8.0	43	N/A		8.8	197	10.8	15
S1CG3000D	208/230/60/1	1.8	0.330	11.6	74	N/A		13.4	197	16.3	25
S1CG6000D	208/230/60/1	1.8	0.330	12.7	74	N/A		14.5	197	17.7	30
M.C.A minimum circuit amps											

### **EMI's Product Line**

## **Indoor Units**

WLCG/WLHG High Wall Air Handler



CACG/CAHG Cassette Air Handler



UNCG/UNHG Universal Floor or Ceiling Air Handler





## **Outdoor Units**

S2CG Dual Zone Side Discharge





S1CG & S1HG Single Zone Side Discharge

T2CG, T3CG and T4CG 2, 3 and 4 Zone Top Discharge



ECR International LLC 5780 Success Drive Rome, NY 13440 www.enviromaster.com e-mail: info@enviromaster.com





An ISO 9001-2000 Certified Company