

CAH_24 -S1CA8000

Cassette Air Handler Single-Zone Cooling Only

Rev. 1.2 [01/08]

JOB NAME:	LOCATION:
PURCHASER:	
ENGINEER:	
SUBMITTED TO:	
SUBMITTED BY:	DATE:
UNIT DESIGNATION: SCHEDULE #:	MODEL #:

Manufacturer reserves the right to change these specifications at any time without incurring obligation.

Note: CAH_ = CAHA and/or CAHB

PERFORMANCE: -

Performance certified in accordance with ARI 210/240



COOLING

Indoor design conditions: 80°F Dry Bulb / 67°F Wet Bulb

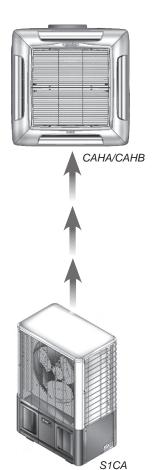
Outdoor design conditions: 95°F

SYSTEM CAPACITIES									
Мо	dels	Cooling							
Indoor	Outdoor	Capacity	Capacity SEER SHR						
CAH_24	S1CA8000	18,000 Btuh (5.3 kW)	13.0	0.76	12.3				

STANDARD FEATURES: ———

INDOOR UNIT:

- In ceiling mounted unit
- Connections for 24V remote wall thermostat
- Custom control board with anti-short cycle timer
- · Relays and connectors to condensing unit
- Condensate Pump with 36" (0.9 m) lift from base of unit
- 24V / 40VA Transformer
- Fans are backward curved impeller centrifugal design
- Single fan with aluminum impeller
- Fan purge for improved efficiency
- Freeze protection
- · Motors are multispeed, enclosed type w/thermal protection and sealed lifetime bearings





EMI ENGINEERING SUBMITTAL CAH 24-S1CA8000

Manufacturer reserves the right to change these specifications at any time without incurring obligation.

▲ STANDARD FEATURES: -

INDOOR UNIT: Continued

- Permanent, washable filter (user accessible)
- Branch duct knockouts on three sides for remote discharge locations (Use up to 2 non-adjacent)
- Fresh air intake capability on three sides of cabinet
- Four plastic air vanes; motor driven w/auto sweep or fixed position stop setting
- Custom Control Board with 7-day, 4 event/day, Programmability (CAHB24 only)
- Infrared Hand-Held Controller (CAHB24 only)
- · One year Limited Parts Warranty

OUTDOOR UNIT:

- · Side Condenser Air Discharge Unit
- Internally Enhanced Copper Tube/Enhanced Aluminum Fin Outdoor Coil
- R-22 Refrigerant
- High Pressure Switch (manual reset)
- Coated Wire Grille Condenser Coil Protection and Fan Guard
- Five years Limited Compressor Warranty, One year Limited Parts Warranty

Please use check-box to select Options and Accessories. * FACTORY INSTALLED OPTIONS: • FIELD INSTALLED ACCESSORIES: **INDOOR UNIT INDOOR UNIT Power Connection:** 24 Volt Wall Thermostat 208/230-1-60 Electric Heat: None 3.0 kW (208/230 Volt) **OUTDOOR UNIT OUTDOOR UNIT** Power Connection: Low Ambient Accessory Kit for cooling operation to 32° F (0° C) 208/230-1-60 Wind Baffle/Hail Guard, Architectural Condenser Coil: Louver Kit allows operation to 0° F (-18° C) when used in conjunction with the Low Copper Tube/ Copper Fin Ambient Accessory Kit Copper Tube/ Post-Coat Aluminum Fin ☐ Hard Start Refrigerant Line Sets 10' 25' 50'

EMI ENGINEERING SUBMITTAL CAH_24-S1CA8000

Manufacturer reserves the right to change these specifications at any time without incurring obligation.

ELECTRICAL SPECIFICATIONS

Indoor Unit	V-Ph-Hz	Volt	age	Indoor F	or Fan Motor		ater	Unit	MCA	MOCP
indoor onit	V-P11-F12	Min	Max	RLA	HP	kW	Amps	FLA	IVICA	MOCP
CAH 24	208/230-1-60	197	240	0.55	0.125	-	-	0.6	0.7	15
CAH_24	200/230-1-00	197	240	0.55	0.55 0.125	3.00	13.04	13.6	17.0	20

Outdoor Unit	Power Supply V-1-60		Control*	Co	mpres	sor	Outd	oor Fai	n Motor	Unit FLA	MCA	МОСР	
S1CA8000	Volts	Min	Max	V-1-00	Qty	RLA	LRA	Qty	FLA	HP	FLA		
31CA6000	208/230	197	240	24	1	5.4	36.0	1	0.8	0.125	6.2	7.6	15

Note: * - Control Voltage is supplied from the indoor unit. No separate supply required.

SOUND DATA

Unit	Sound dBA			
	High	Low		
CAH_24	44	42		
S1CA8000	8000 62			

Note: Sound data for indoor unit at high speed, 230 V Sound data for outdoor unit at 230V

WEIGHT DATA

Unit	Weight, Ibs (kg)
CAH_24	108 (49.1)
S1CA8000	156 (71)

INTERCONNECTING TUBING SPECIFICATIONS

Indoor	Outdoor	Maximum Separation,	Maximum Elevation	Liquid Line	Suction	Condensate
Unit	Unit	Equivalent ft (m)	Difference, ft (m)	OD	Line OD	Line ID
CAH_24	S1CA8000	100 (30.5)	35 (10.7)	3/8"	5/8"*	1/2"

^{*} CAH_24 Suction Connection size is 3/4" O.D. and must bush down at the CAH_24 Unit.

INDOOR AIR FLOW

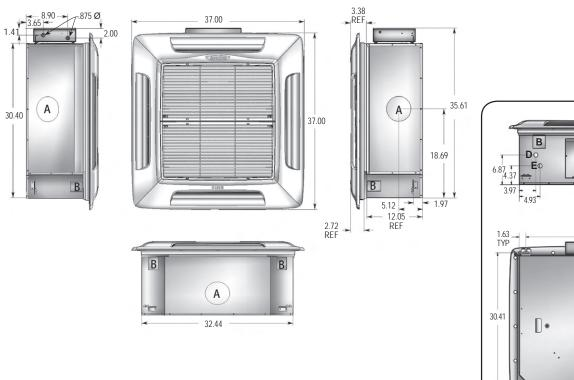
Ir	Indoor Unit	CFM (I/s)		Coil	ft/min (m/s)	Air Throw, ft. (m)	
	indoor onit	High Speed	Low Speed	Coll	10/11111 (11//5)	All Tillow, it. (iii)	
	CAH_24	700 (330)	620 (293)	Dry	1,225 (6.2)	24 (7.3)	

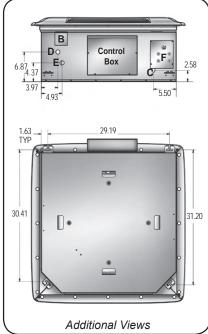
EMI ENGINEERING SUBMITTAL CAH_24-S1CA8000

PHYSICAL DIMENSIONS

Manufacturer reserves the right to change these specifications at any time without incurring obligation.

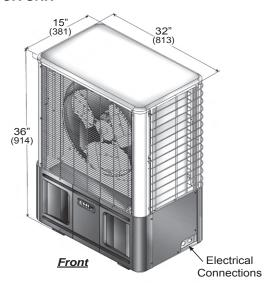
INDOOR UNIT -





*18,000 Btuh must be bushed down to 5%"

OUTDOOR UNIT



Note: All dimensions in inches.

Front 1/2" (13) Diameter Lag Holes 3 (76) 12 7/16" (316) 4 %" 22 11/16" 4 %" (316) (117) (576) (117)

Note: Numbers in () are mm.

Comfort Where It Counts.