

CAH_12-S1CA2000

Cassette Air Handler Single-Zone Cooling Only

Rev. 1.2 [01/08]

JOB NAME:	LOCATION:
PURCHASER:	
ENGINEER:	
SUBMITTED TO:	
SUBMITTED BY:	DATE:
UNIT DESIGNATION: SCHEDULE #:	

Manufacturer reserves the right to change these specifications at any time without incurring obligation.

Note: CAH_ = CAHA and/or CAHB

► PERFORMANCE: -

Performance certified in accordance with ARI 210/240

COOLING

Indoor design conditions: 80°F Dry Bulb / 67°F Wet Bulb

Outdoor design conditions: 95°F

SYSTEM CAPACITIES								
Мо	dels	Cooling						
Indoor	Outdoor	Capacity	SEER	SHR	EER			
CAH_12	S1CA2000	11,800 Btuh (3.5 kW)	13.0	0.72	12.2			

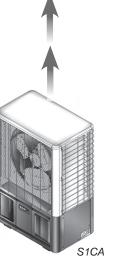
STANDARD FEATURES: -

INDOOR UNIT:

- In Ceiling Mounted
- Connections for 24V remote wall thermostat
- Custom control board with anti-short cycle timer
- Relays and connectors to condensing unit
- Condensate Pump with 36" (0.9 m) lift from base of unit
- 24V / 40VA Transformer
- Fans are backward curved impeller centrifugal design
- Single fan w/fire retardant plastic impeller
- Fan purge for improved efficiency
- Freeze protection
- Motor is multispeed, enclosed type w/thermal protection and sealed lifetime bearings
- Permanent, washable filter (user accessible)
- Branch duct knockouts on three sides for remote discharge locations (Use up to 2 non-adjacent)
- Fresh air intake capability on two sides of cabinet
- Four plastic air vanes are equipped w/manually adjusted air vanes
- Custom Control Board with 7-day, 4 event/day, Programmability (CAHB12 only)
- Infrared Hand-Held Controller (CAHB12 only)
- · One year Limited Parts Warranty



CAHA/CAHB





EMI ENGINEERING SUBMITTAL CAH_12-S1CA2000

Manufacturer reserves the right to change these specifications at any time without incurring obligation.

STANDARD FEATURES: -

OUTDOOR UNIT:

- Side Condenser Air Discharge Unit
- Internally Enhanced Copper Tube/Enhanced Aluminum Fin Outdoor Coil
- R-22 Refrigerant
- Duratec Compressor Protection Package:
 - Suction Accumulator
 - Filter Drier
 - Loss of Charge Switch

- Coated Wire Grille Condenser Coil Protection and Fan Guard
- Five years Limited Compressor Warranty, One year Limited Parts Warranty

Please use check-box to select Options and Accessories.

FACTORY INSTALLED OPTIONS:	FIELD INSTALLED ACCESSORIES:
INDOOR UNIT	INDOOR UNIT
Power Connection: 208/230-1-60 Electric Heat: None 1.5 kW (208/230 Volt)	24 Volt Wall Thermostat
Power Connection: 115-1-60 208/230-1-60 Condenser Coil: Copper Tube/ Copper Fin Copper Tube/ Post-Coat Aluminum Fin	OUTDOOR UNIT Low Ambient Accessory Kit for cooling operation to 32° F (0° C) Wind Baffle /Hail Guard, Architectural Louver Kit allows Low Ambient operation to 0° F (-18° C) when used in conjunction with the Low Ambient Accessory Kit Crankcase Heater Hard Start Refrigerant Line Sets 10' 25' 50'

EMI ENGINEERING SUBMITTAL CAH_12-S1CA2000

Manufacturer reserves the right to change these specifications at any time without incurring obligation.

ELECTRICAL SPECIFICATIONS

Indoor	V-Ph-Hz	Voltage		Indoo	Indoor Fan		Heater		MCA	МОСР
Unit	V-FII-HZ	Min	Max	RLA	HP	kW	Amps	FLA	IVICA	IVIOCE
CAH_12	208/230-1-60	197	240	0.25	0.1	-	-	0.4	0.5	15
	200/230-1-00	197	240	0.35	0.1	1.5	6.52	6.9	8.6	15

Outdoor Unit		r Supply ·1-60	1	Control*	ompres	mpressor Outdoor Fan Motor					MCA	МОСР	
	Volts	Min	Max	V-1-60	Qty	RLA	LRA	Qty	FLA	HP	FLA		
S1CA2000	115	104	126	24	1	8.4	44.0	1	1.4	0.125	9.8	11.9	20
	208/230	197	240	24	1	4.5	21.0	1	0.8	0.125	5.3	6.4	15

Note: * - Control Voltage is supplied from the indoor unit. No separate supply required.

SOUND DATA

Unit	Sound dBA			
CAH 12	High	Low		
CAH_12	41	39		
S1CA2000	00 59			

Note: Sound data for indoor unit at high speed, 230 V Sound data for outdoor unit at 230V

WEIGHT DATA

Unit	Weight, Ibs (kg)
CAH_12	70 (31.8)
S1CA2000	98 (45)

INTERCONNECTING TUBING SPECIFICATIONS

Indoor	Outdoor	Maximum Separation,	Maximum Elevation	Liquid	Suction	Condensate
Unit	Unit	Equivalent ft (m)	Difference, ft (m)	Line OD	Line OD	Line ID
CAH_12	S1CA2000	100 (30.5)	35 (10.7)	1/4"	1/2"	

INDOOR AIR FLOW

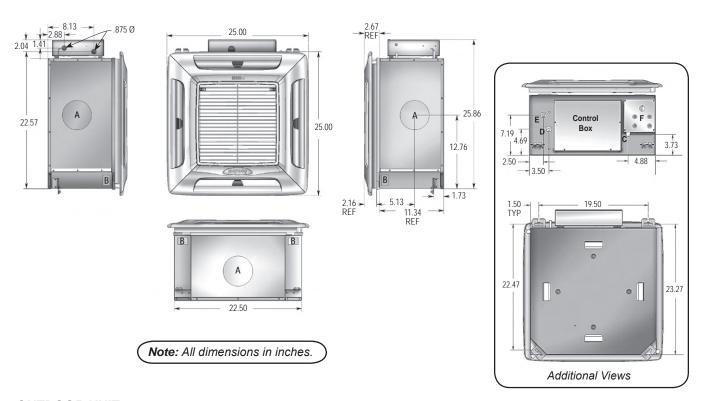
Indoor Unit	CFN	/I (I/s)	Coil	ft/min (m/s)	Air Throw, ft. (m)	
ilidoor offit	High Speed	Low Speed	Coll	10/11111 (11//5)	All Tillow, it. (iii)	
CAH_12	380 (180)	335 (158)	Dry	900 (4.6)	15 (4.6)	

EMI ENGINEERING SUBMITTAL CAH_12-S1CA2000

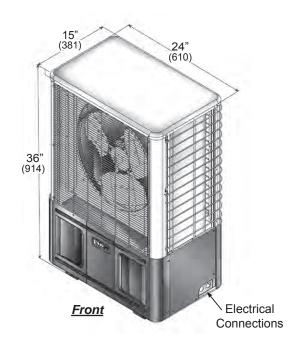
PHYSICAL DIMENSIONS

Manufacturer reserves the right to change these specifications at any time without incurring obligation.

INDOOR UNIT -



OUTDOOR UNIT-



Front 1/2" (13) Diameter Lag Holes 3" (76) 12 7/16" (316) 4 5/8" (117) (373) (117)

Note: Numbers in () are mm.

Comfort Where It Counts.